Governor's Advisory Commission on Intermodal Transportation

2023-2032 Draft Ten Year Plan Funding Synopsis



Funding Synopsis - Summary

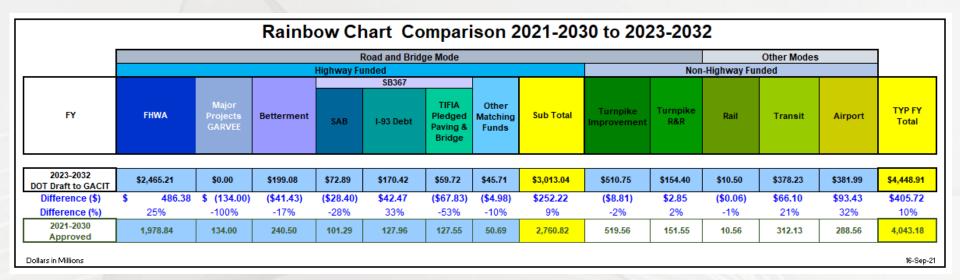
											_	Ten Yea		n										
						Roa	d and B	Bridge Mod	le										(Other N	Modes			
					High	way Funded											Non-Hig	hway	Funded	i				
						SB367											Ī							
FY	FHWA ^{1,2,3}	Ве	etterment ⁴	SÆ	AB ^{5,6,7}	I-93 Debt Service	Pa	Pledged wing & ridge		ner ⁸ ching ınds	St	ıb Total	Turnp		Turnpike R&I	2	Rail			Aiı	rport		P FY otal	% of Total Program
2023	\$ 264.70	\$	20.95	\$	18.16	\$ 2.20	\$	24.74	\$	24.50	\$	355.24	\$	42.02	\$ 18.5	0 \$	0.60	\$	38.43	\$	32.14	\$	486.92	10.9%
2024	\$ 253.05	\$	20.60	\$	8.50	\$ 2.20	\$	20.64	\$	2.27	\$	307.26	\$	49.01	\$ 14.0	0 \$	0.60	\$	34.76	\$	35.70	\$	441.34	9.9%
2025	\$ 245.44	\$	20.40	\$	10.67	\$ 2.19	\$	14.34	\$	3.74	\$	296.79	\$	55.03	\$ 15.0	0 \$	2.10	\$	35.48	\$	13.41	\$	417.81	9.4%
2026	\$ 244.87	\$	20.15	\$	6.09	\$ 23.41	\$	-	\$	0.14	\$	294.66	\$	39.45	\$ 15.8	0 \$	0.60	\$	36.22	\$	33.02	\$	419.76	9.4%
2027	\$ 245.15	\$	19.98	\$	5.74			-	\$	0.30	\$	294.57	\$	44.57	\$ 15.5	0 \$	0.60	\$	36.97		37.52	\$	429.72	9.7%
2028	\$ 241.52	\$	19.78	\$	5.39			-	\$	3.35	\$	293.44	\$	52.34	\$ 15.0	0 \$	2.10	\$	37.73	\$	25.60	\$	426.20	9.6%
2029	\$ 242.13	\$	19.58	\$	5.04	\$ 23.41	\$	-	\$	11.27	\$	301.42	\$	46.43	\$ 14.7	0 \$	0.60	\$	38.51	\$	15.53	\$	417.19	9.4%
2030	\$ 243.70	\$	19.38	\$	4.74			-	\$	0.05	\$	291.27	\$	60.85	\$ 15.0	0 \$	0.60	\$	39.31	\$	27.18	\$	434.21	9.8%
2031	\$ 242.28		19.23		4.43			-	\$	0.05	\$	289.39	\$	64.34				\$	40.04		25.94		437.11	9.8%
2032	\$ 242.38	_	19.05	_	4.13			-	\$	0.05	\$	289.01		56.72		_	0.60	\$	40.78		135.94		538.65	12.1%
Program Total	\$ 2,465.21	\$	199.08	\$	72.89	\$ 170.42	\$	59.72	\$	45.71	\$	3,013.04	\$	510.75	\$ 154.4	0 \$	10.50	\$	378.23	\$	381.99	\$ 4	4,448.91	100.0%
% of Highway Funded	81.8%		6.6%		2.4%	5.7%		2.0%	1.	.5%	1	100.0%												
% of TYP Funds	55.4%		4.5%		1.6%	3.8%		1.3%	1.	.0%			11.5	5%	3.5%		0.2%	8.	5%	8	.6%	10	0.0%	
Revenue 10	\$2,471.91		\$199.08			\$303.04				\$45.71		\$3,019.74	9	\$510.75	\$154.4	0	\$10.50	\$	378.23		\$381.99	\$4	4,455.61	
Surplus/(Deficit)	\$6.70		\$0.00			\$0.00				\$0.00		\$6.70		\$0.00	\$0.0	0	\$0.00		\$0.00		\$0.00		\$6.70	

<u>Investments for all modes of transportation (\$4.4 Billion)</u>

- Each funding category comes with its own rules for what/where you can use it
- Plan is fiscally constrained



Funding Synopsis

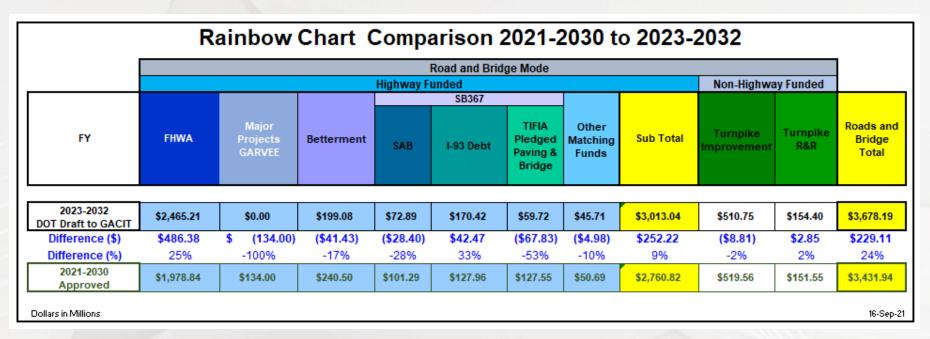


\$4.4 Billion Transportation Plan - \$406M (10%) increase over current TYP

- Road and Bridge mode \$3.7B (83%) of total plan
- Other modes \$771M (17%) of total plan
- FHWA category is the large funding source in the TYP
 - 81% of Highway Funded categories
 - 55% of total TYP funding
 - Use prohibited for operations & maintenance



Funding Synopsis — Road & Bridge Mode



Road and Bridge Mode \$3.68B - \$229M Increase (24%)

- Highway Funded \$3B 82%
 - Federal, Betterment, SB367, & Other Matching Funds
- Non-Highway funded \$665M 18%
 - Turnpike (Improvements & Renewal and Replacement)

Funding Synopsis — Other Modes

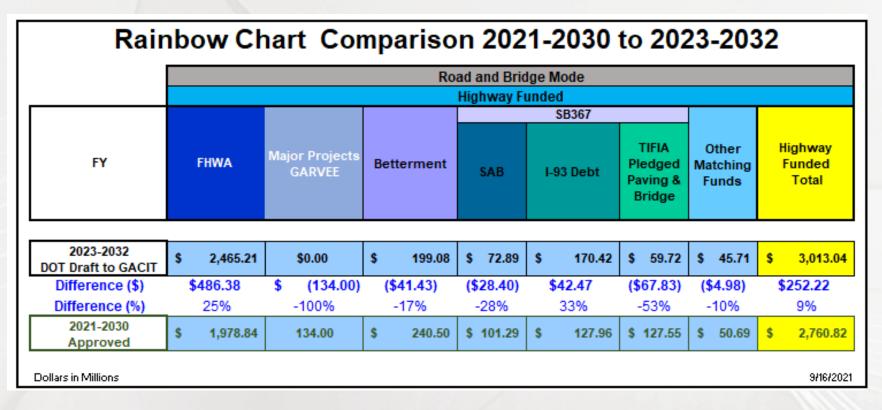
Rainbo	w Chai	t Com	pariso
Nor			
Rail	Transit	Airport	Other Modes Total
\$10.50	\$378.23	\$381.99	\$770.72
(\$0.06)	\$66.10	\$93.43	\$159.47
-1%	21%	32%	26%
\$10.56	\$312.13	\$288.56	\$611.25
\$10.56 Dollars in Million		\$288.56	\$611.25 16-Sep

<u>Other Modes \$771M - \$159M Increase (26%)</u>

- Rail \$10.5M
 - No significant change
- **Transit** \$378M \$66.1M increase (21%)
 - Increase primarily from COVID relief funds
- **Airports** \$382M \$93M increase (32%)
 - Increase primarily from COVID relief funds



Funding Synopsis — Highway Funded



<u>Highway Funded \$3.0 Billion Total - Increase \$252M (9%)</u>

- FHWA \$486M increase (25%) assumed increase in funds
- Overall reduction in investment (State) \$137M (-32% average reduction)
 - Betterment \$41M decrease (-17%) based on forecasted revenue
 - SAB \$28M decrease (-28%) based on forecasted revenue
 - TIFIA \$68M decrease (- 53%) program ends in 2026



Funding Synopsis — Non-Highway Funded

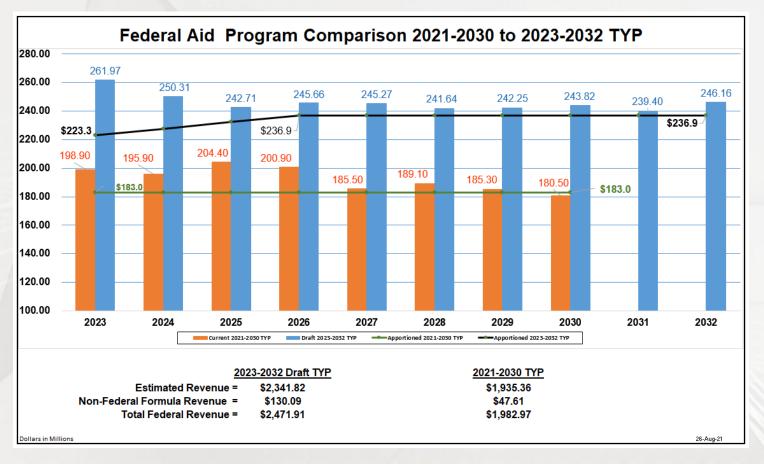
Road and Bri		-Highway Fu	-		
Turnpike Improvement	Turnpike R&R	Rail	Transit	Airport	Non- Highway Funded Total
\$510.75	\$154.40	\$10.50	\$378.23	\$381.99	\$1,435.86
(\$8.81)	\$2.85	(\$0.06)	\$66.10	\$93.43	\$153.51
-2%	2%	-1%	21%	32%	12%
\$519.56	\$151.55	\$10.56	\$312.13	\$288.56	\$1,282.36

Non-Highway Funded \$1.44 Billion - Increase of \$154M (12%)

- Turnpike Improvements \$9M decrease (-2%)
 - Due to decrease in forecasted revenue
- Turnpike Renewal and Replacement \$3M increase (2%)



Funding Synopsis — Federal Aid Program (FHWA)



Federal Aid and Matching Funds

- FHWA an average of \$47M/year increase (24%)
- Primary source of federal matching fund (20%) is turnpike toll credits (Using federal apportionment dollars for match)





